ICCA/North American Board Meeting

Exam Update

SEPTEMBER 13, 2022
DAWN GIBAS, PHD, CPSS
ASA/SSSA ASSESSMENT SPECIALIST

Consistency and Standardization Across all Exams.

Compliance with Accepted Standards for Credentialing Exams.

Operate and Maintain an Exam Program that is Legally Defensible.

ASA/SSSA Certification Program Goals

Things to talk about...

Internet Based Testing (IBT) and Remote Proctoring Update

Continuous Testing - where are we at?

Results reporting and Process

Exam Committee Work

Exam Statistics

Exam Workload

FFA CCA Apprentice Combining Exam
Committees

Results, Reporting, and Exam Committee Work

- IBT/RP
 - Window Testing
 - Results Reported within 2 weeks
 - Remote Proctoring update
- Continuous Testing
 - Immediate Results
 - Official Results Dependent Upon Proctor Report
- Official Results
 - Sent out by our office 7-10 days

- Exam Committees follow the Exam Process
- Meet every other week
- Work depends on the exam status
- Will run the item analysis when numbers make sense
- Boards can request P/F stats from our office at any time

Exams on Continuous Testing

- Atlantic Provinces June 2022
- Kentucky June 2022
- Iowa September 2022
- Mid Atlantic September 2022
- Minnesota June 2022
- Missouri June 2022
- North Carolina April 2022
- North Dakota November 2021
- Ontario June 2022
- Prairie Provinces April 2022
- South Dakota September 2022
- Southeast June 2022
- Tri State Region June 2022

- Western Region September 2022
- Wisconsin November 2021
- ICCA & International ICCA May 2021
- 4R NM Region 1 All Specialties June 2022
- 4R NM Region 2
- 4R NM Region 3
- 4R NM Region 4
- 4R NM Region 6
- Precision Agriculture
- Resistance Management U.S.
- Resistance Management Ontario
- Coming soon Sustainability Oct. 2022

Exams Currently on Window Testing

- AR/LA/MS
- Central Plains
- Colorado
- Michigan
- Nebraska
- Northeast Region
- Northwest Region

- Pennsylvania
- Rocky Mountain Region
- Tennessee
- Texas
- CA Nitrogen Management
- Mexico

Exams - How is Continuous Testing Working?

- Staff Perspective
- Examinee Perspective
- Exam Committee Perspective
- Local Board Perspective
- Overall Program Perspective

EXAMPLE Local Board Exam

2022 CERTIFIED Crop Adviser Exam General Statistics by area Summary demographics



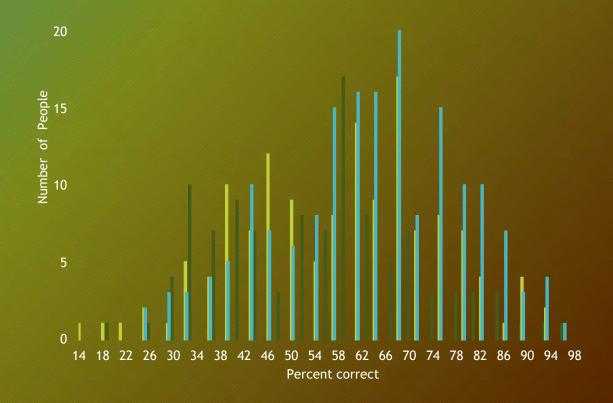
Nutrient Management Distribution

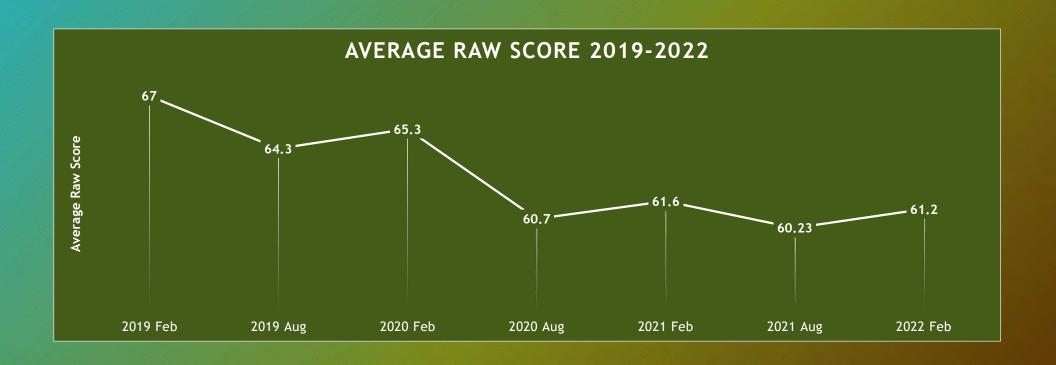
- # of Examinees = 120
- # of NM Questions = 27
- Average % Correct = 54.56
- Median = 56
- Standard Deviation = 16.40
- Average Correct Raw Score = 14.74

Percent Correct - Nutrient Management

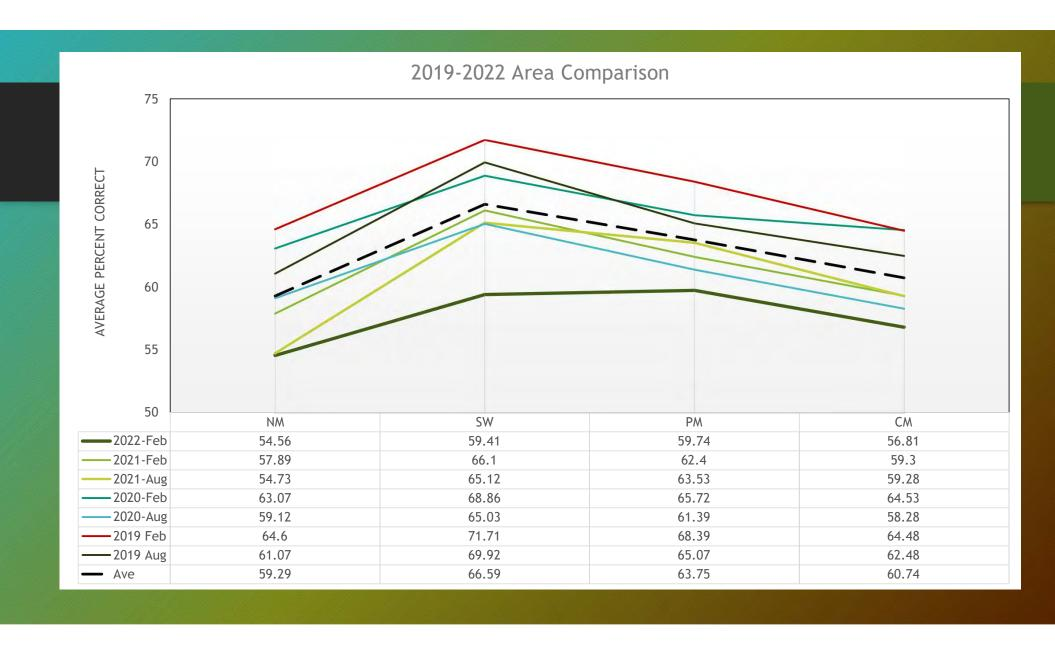
■NM 2022 ■NM 2021 ■NM 2020

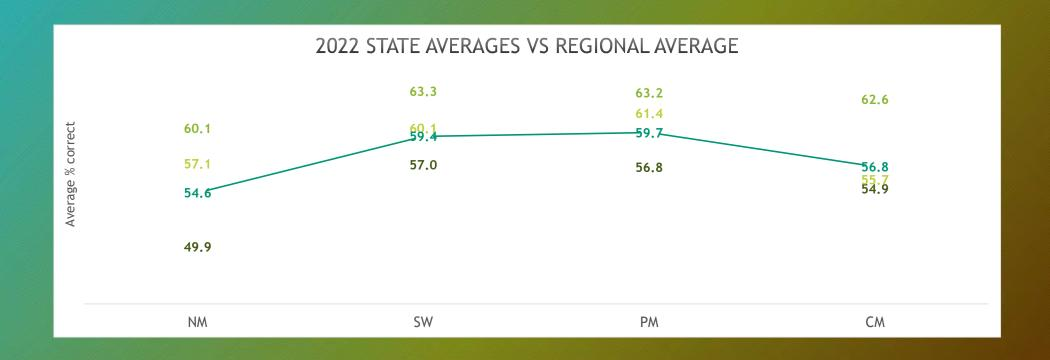
25



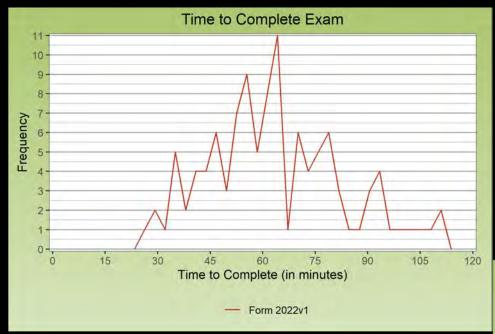


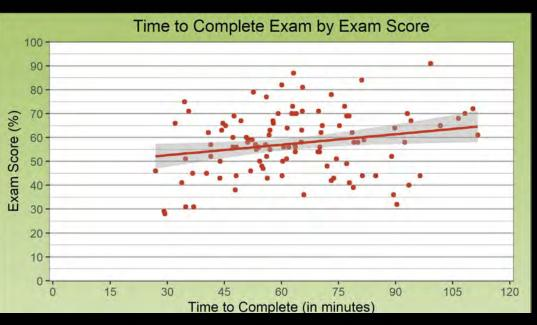
2019-2022 Comparison





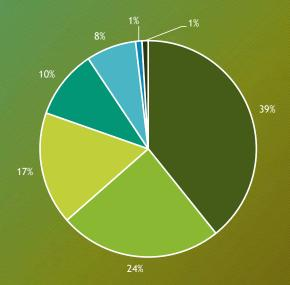
2022 Regional Comparison – Exam Sections





Demographics

Age of Examinees



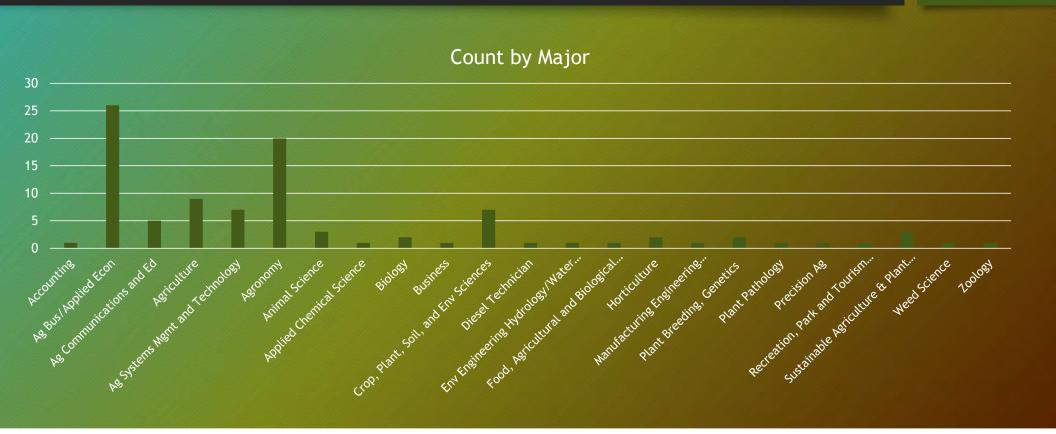
□ 18-25 **□** 26-30

■31-35 ■36-40

41-50 51-55

■Over 65

Major Area of Study Indicated by Examinee



FFA Project



- CCA Apprentice Program
- Actively working on Exam
 - Uses ICCA POs
 - 60 questions
 - First year 2022 at the Career Development Event in October in Indianapolis at the FFA Convention
- Education program possible with funding, still working on this.
- Mentoring program suggested.

Exam Workload

- Large number of exams.
- Exam Program is growing:
 - Brazil
 - Mid Atlantic NM
 - South Florida/Caribbean
 - Possible Colombia, Africa, Forage Management, other International opportunities
- Discussion of combining local board exams with similar agriculture.
- Link with Continuing Education

Moving forward

- Software updates have allowed us more autonomy on certain exam tasks.
- Exam committees are asking for increased statistical analysis - many very good suggestions.
- Proctoring working on a new proctoring partner
 stay tuned.
- Examinees better communication on POs, exam preparation
- Marketing the continuous testing program.

Other Questions/Discussion?

Thank you! Please feel free to contact me any time.

Dawn Gibas, PhD, CPSS
Assessment Specialist
dgibas@sciencesocieties.org

